

200mW SOD-523 SURFACE MOUNT Very Small Outline Flat Lead Plastic Package General Purpose Application High Speed Switching Diode

Absolute Maximum Ratings T_A = 25°C unless otherwise noted

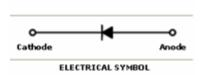
Symbol	Parameter	Value	Units	
P _D	Power Dissipation	200	mW	
T _{STG}	Storage Temperature Range	-55 to +125	°C	
TJ	Operating Junction Temperature	+125	°C	
V_{RSM}	Non-Repetitive Peak Reverse Voltage	100	V	
I _{FSM}	Peak Forward Surge Current (Pulse Width=1s)	500	mA	
I _{FM}	Forward Current	200	mA	

These ratings are limiting values above which the serviceability of the diode may be impaired.

Green Product



SOD-523 Flat Lead



Specification Features:

- Fast Switching Device (T_{RR} <4.0 nS)
- RoHS Compliant
- Green EMC
- Matte Tin(Sn) Lead Finish
- Band Indicates Cathode
- Weight: approx. 0.002g
- AEC-Q101 Qualified

DEVICE MARKING CODE:

Device Type	Device Marking		
1SS422	E5		

Electrical Characteristics $T_A = 25^{\circ}\text{C}$ unless otherwise noted

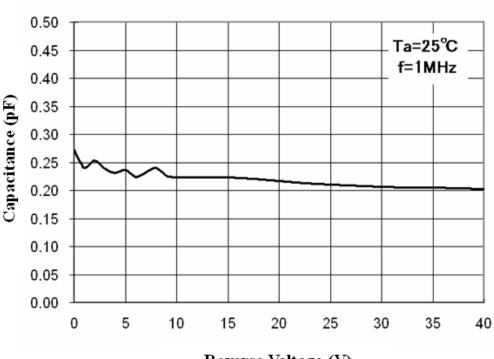
Symbol	Parameter	Test Condition	Limits		Unit
	Farantelei		Min	Max	Unit
Ву	Breakdown Voltage	I _R =100μA	100		Volts
I _R	Reverse Leakage Current	V _R =85V		100	nA
V _F	Forward Voltage	I _F =150mA		1.2	Volts
T _{RR}	Reverse Recovery Time	I _F =10mA			
		V _R =6V		4	nS
		R _L =100Ω			
С	Capacitance	V_R =0.5 V , f=1 M_{HZ}		4	pF

Number: DB-119 April 2019, Revision D



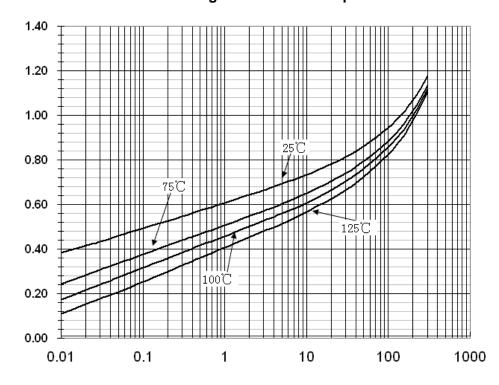
Typical Performance Characteristics

Total Capacitance

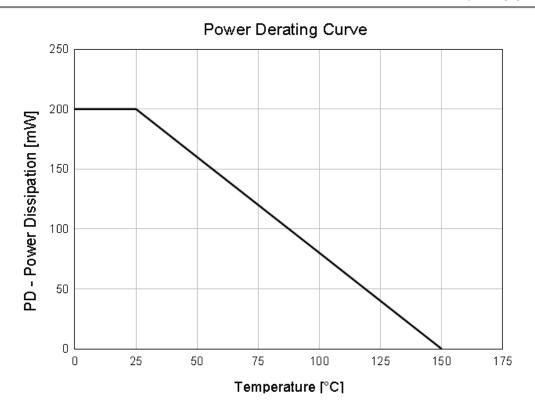


Reverse Voltage (V)

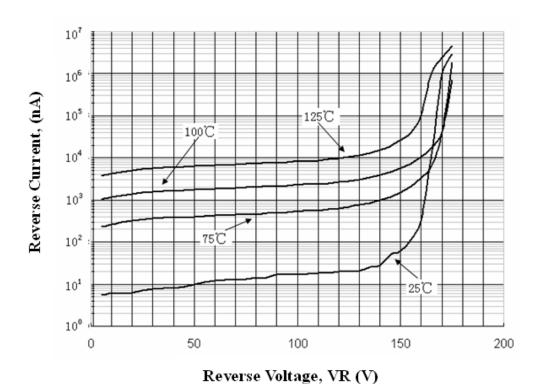
Forward Voltage vs Ambient Temperature







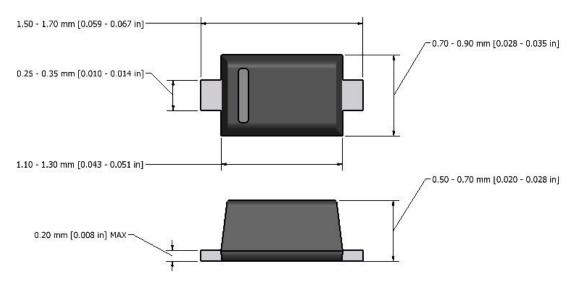
Reverse Current vs Reverse VoltageReverse



Number: DB-119 April 2019, Revision D



Flat Lead SOD-523 Package Outline



Note: Dimensions are exclusive of Burrs, Mold Flash & Tie Bar extrusions.



NOTICE

The information presented in this document is for reference only. Tak Cheong reserves the right to make changes without notice for the specification of the products displayed herein.

The product listed herein is designed to be used with ordinary electronic equipment or devices, and not designed to be used with equipment or devices which require high level of reliability and the malfunction of with would directly endanger human life (such as medical instruments, transportation equipment, aerospace machinery, nuclear-reactor controllers, fuel controllers and other safety devices), Tak Cheong Semiconductor Co., Ltd., or anyone on its behalf, assumes no responsibility or liability for any damagers resulting from such improper use of sale.

This publication supersedes & replaces all information previously supplied. For additional information, please visit our website http://www.takcheong.com, or consult your nearest Tak Cheong's sales office for further assistance.

"AEC-Q101 QUALIFIED" Statement:

Tak Cheong has the capabilities to conduct tests for product packages by grouping in selective bases. Tak Cheong reserves the rights for making necessary arrangement for the subject test due to the amount of time and resources involved.

Number: DB-317 April 01, 2019 / A